
## GAYLORD ARCHIVAL®

Preserve Today. Share Tomorrow.

## **Assembly Instructions**

END101513



## **Box Assembly**

1. Begin with the inside of the box facing you with the small lid flap at the top


2. Lift and fold entire top section ensuring flaps are folded inward


3. Prepare sides as shown (left side)

4. Prepare sides as shown (right side)









5. Lift and fold left side up and over the flap

6. Lift and fold right side up and over the flap

7. Fold up side flaps and insert into sides. Close lid.







**CALL:** 1-800-448-6160

**FAX:** 1-800-272-3412

**WEB: GAYLORD.COM** 

2017-XXX © 2017 Gaylord Archiva